

Ulverscroft Grange, Whitwick Road, Ulverscroft, Leicestershire, LE67 9QB

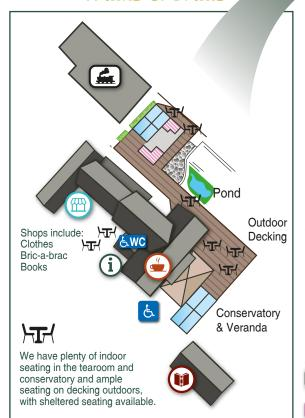
Tel 01530 244914 www.shuttlewood-clarke.org Ulverscroft Grange is just off the A50 Junction 22

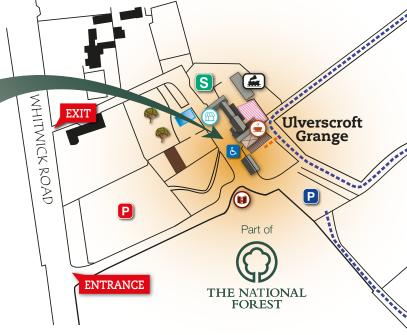
SCALE

100m approx

Welcome to **Ulverscroft** Grange

Walks & Trails





Tearoom, Reception & Information Hub

Shops

Book Shop

Tea Room

Model Railway

Sensory Garden

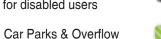
Toilets with facilities for disabled users

Disabled Parking

Walking Trail

Staff & Volunteer Parking

New woodland planting



Orchard New parkland



Footbridge



Watercourse



Picnic Bench



Bird/bat boxes



Please take your litter home or use the waste bins provided. Dogs are welcome at Ulverscroft Grange, however Ulverscroft Manor is an educational facility and therefore only assistance dogs are permitted.





